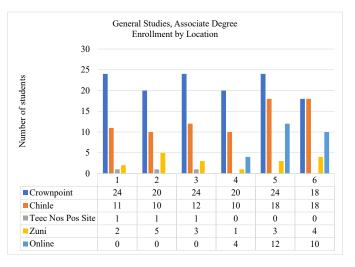
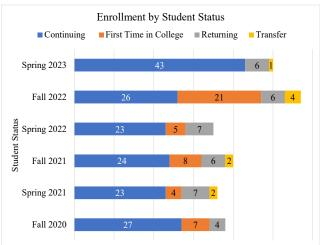


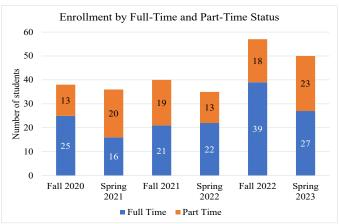


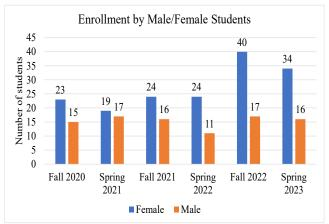
General Studies, Associate Degree

The following student enrollment data is based on Census Day count here at Navajo Technical University. Census day count (or Freeze Day count) is collected on the third Friday after the semester begins. Student Status refers to the status of the student upon enrollment for that semester. Full-time students are students who enrolled for 12 credit or more and student classification refers to the academic student standing. For more information, please contact Sheena Begay, Director of Institutional Data and Reporting at sheena.begay@navajotech.edu.









	Enrollment by Student Classificiation						
	60						
ıts	50 -						
Number of students	40	_					
s Jo	30 -						
mbeı	20 -						
Ž	10 -						
	U	Fall 2020	Spring 2021	Fall 2021	Spring 2022	Fall 2022	Spring 2023
Senior		0	0	0	0	1	3
■ Junior		6	3	3	5	7	3
Sophomore		16	14	11	9	11	13
Freshman		16	19	26	21	38	31

Number of Degree or Certificate Conferred Students by Semester					
Fall 2020	2				
Spring 2021	4				
Fall 2021	2				
Spring 2022	2				
Fall 2022	4				
Spring 2023	3				



